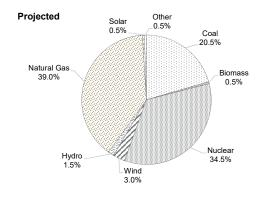


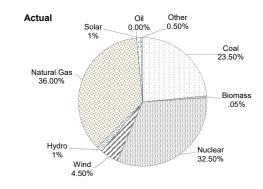
Ohio Environmental Disclosure Quarterly Comparison

Projected Data for the 2022 Calendar Year Actual Data for the Period 1/01/2022 to 3/31/2022

Generation Resource Mix

A comparison between the sources of generation projected to be used to generate this product and the actual resources used during this period.





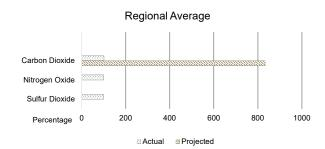
Environmental

A description of the characteristics associated with each possible generation resource.

Fuel Type	Environmental Impact	
Biomass Power	Air Emissions and Solid Waste	
Coal Power	Air Emissions and Solid Waste	
Hydro Power	Wildlife Impacts	
Natural Gas Power	Air Emissions and Solid Waste	
Nuclear Power	Radioactive Waste	
Oil Power	Air Emissions and Solid Waste	
Other Sources	Unknown Impacts	
Solar Power	No Significant Impacts	
Unknown Purchased Resources	Unknown Impacts	
Wind Power	Wildlife Impacts	

Air Emissions

Product-specific projected and actual air emissions for this period compared to the regional average air emissions.



Radioactive Waste

Radioactive waste associated with the product.

Туре		Quantity	
High-Level Radioactive Waste	Unknown	Lbs./1,000 kWh	
Low-Level Radioactive Waste	Unknown	Ft3/1,000 kWh	

With in-depth analysis, the environmental characteristics of any form of electric generation will reveal benefits as well as costs.

